


Now you can see +20° Upward by Wiper Dome

# Beveled Dome A-ODW7G Series





Features:

**4K/Full HD Professional Camera Comaptible** Example) Sony SNC-WR630, SRG-360SHE, Panasonic AW-UE70K, JVC KY-PZ100B


#### **Optional Items**


- 1) Camera Cooling Heat Sink + Blower Unit
- 2) Anti-Strong Wind Bracket
- 3) 2 Alarm Out PoE Power Thru splitter Unit
- \* For the cameras which have no Alarm Out(Controlling Wiper/Washer)
- 4) Front Direction Adjustable Bracket
- \* Pan Right & Left 45°each adjustable

Compatible with A-ODW7/7S Series

#### Example of Upward Visible Area (Lens Wide Max: Horizontal Viewing Angle 64° Vertical Viewing Angle 35°)

Center of Wiper Shaft (Front Center)  $^{\star}$  Note: You can Move Center of Wiper Shaft Right & Leaft 60  $^{\circ}\,$  each





Vertical Viewing Angle 35° Tilt Up +20° Center of Lens Tilt 0° Center of Lens Pan Left 20° Viewing Upper Housing (Tilt UP+20°) Note : In case of Tilt Down - 8°, No Upper Housing Visible within Tilt 300° Area.

## Beveled Dome A-ODW7G Series

How to select Model			of camera unit o	a from sunligh directly to avo m any respons or person's eye	t. id damage of e iblities for an a	eyes. accident or damage se of our housing unit.
Wiper Only Type <b>0</b> 2 3 3 5 6 A-ODW7GW C 1 S A	<ul> <li>Capsule</li> <li>C = Clear</li> <li>T = Tinted</li> <li>Type of Mouting Bracket</li> <li>Blank: Wall Mount</li> <li>A-E: Bracket Type</li> <li>Note: Our Standard Anti-corrosion</li> </ul>		<b>2</b> Blower & Heater 2 = 24VAC 25W 2(50W) = 24VAC 50W for Cold Area 12 = 12VDC 25W 12(50W) = 12VDC 50W for Cold Area 12(POE+M)= 12VDC POE Type (60W M		With or Without Sunshield     Blank: No Sunshield     S = With Sunshield Midspan included)	
			Microphone     Blank = Without Mic     M = With Mic     Paint(TC) was done for Mounting Bracker		Color of Housing     Blank: Standard Silver     (OW) = Off-white     (DB) = Dark Brown et.	
Wiper & Washer Type	• Capsule C = Clear T = Tinted	12 = 12VDC 12(50W) = 1	25W VAC 50W for Cold Area	Micro Blank = V M = With	/ithout Mic Mic	Color of Housing Blank: Standard Silver (OW) = Off-white (DB) = Dark Brown
	Note 1) Washer Reservoir Box(Made of SUS304) is included. Note 2) Only Wall Mount Bracket(A-WB10) is available. Note 3) Sunshield is included. Note 4) Our Standard Anti-corrosion paint was done for both Wall Mount Bracket and Washer Reservoir Box. Note 5) Color of Washer Reservoir Box is the same as Wall Mount Bracket. (For different color for necessary, you need instruction in advance.)					

(For different color for necessary, you need instruction in advance.) Note 6) For Pole/Corner Mount, you need 2pcs of optional Wall/Corner Mount.

#### **Optional Items for Beveled Dome A-ODW7G Series**

Camera Cooling Heat Sink + Blower Unit You can install 1-4 pcs of 12VDC 0.5W Blower Unit subject o the output of power supply unit.

A-BRK20HTS



#### 2 Alarm Out PoE Power Through Splitter Unit

\* For the cameras which have no Alarm Out. (Controlling Wiper/Washer)

PoE-ZRS60ATGW



#### Note : Regarding Optional Items of Wiper Dome, see the catalog of Wiper Dome. \*\* Specifications are subject to change without prior notice.

Manufactured by:



#### ASC Corporation

3-16-9, Toranomon, Minato-ku, Tokyo 105-0001, Japan TEL +81-3-5473-7627 FAX +81-3-5473-7628 A-PAN90



#### http://www.kk-asc.com

(Wholesale for U.S.A. Market only) **ASC-USA, INC.** 

5975 Shiloh Road, Suite 103 Alpharetta, GA 30005, U.S.A. TEL 770-888-4674 TEL 1-888-988-4674 FAX 770-888-4675

### Anti-Strong Wind Bracket

2 pcs of Optional Pole Mount Adapter A-BK3/3S are required for Pole Mount.

A-BRK20



Front Direction Adjustable Bracket \* Pan Right & Left 45° each adjustable.

iper Dome.